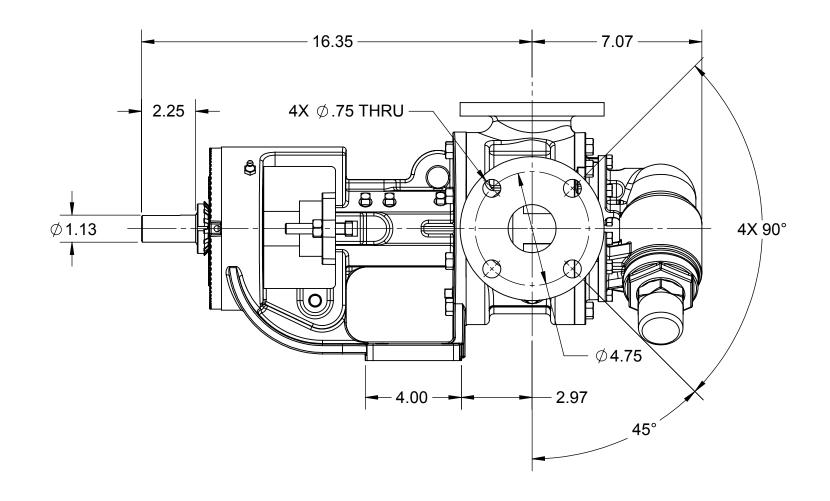
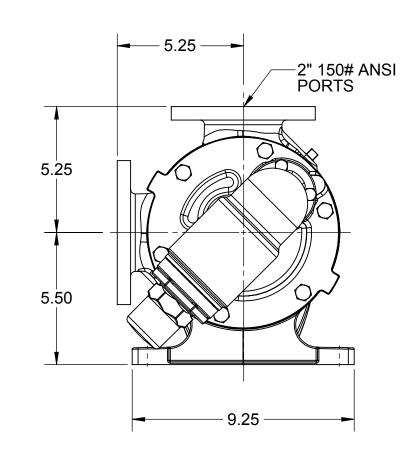
NOTES: UNLESS OTHERWISE SPECIFIED

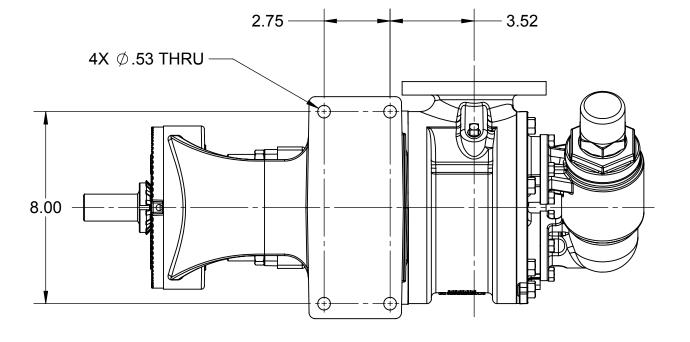
- 1. DIMENSIONS AND TOLERANCES PER ASME Y14.5M-1994.
- 2. \* INDICATES DIMENSIONS AND/OR FEATURES MODIFIED ON CURRENT REVISION LEVEL.

REV	DESCRIPTION
	RELEASED INTO PRODUCTION SEE ECN #N00193
В	SEE ECN #N00225
С	SEE ECN #N00307

THIS DRAWING DOES NOT SHOW DETAILS OF ALL OPTIONS AND ACCESSORIES  45°
Ø4.75  ——
4X 90°
.25 KEYWAY
4X ∅.75 THRU —







THIS DOCUMENT CONTAINS PROPRIETARY INFORMATION OF PSG - A DOVER COMPANY. IT'S RECEIPT AND POSSESSION DO NOT CONVEY ANY RIGHTS TO REPRODUCE OR DISCLOSE IT'S CONTENTS OR TO MANUFACTURE USE OR SELL ANYTHING IT MAY DESCRIBE. THIS DOCUMENT IS SUBJECT TO RETURN UPON REQUEST. REPRODUCTION, DISCLOSURE OR USE OF THIS DOCUMENT WITHOUT THE WRITTEN AUTHORIZATION OF DOVER CORPORATION IS STRICTLY FORBIDDEN.	DO NOT SCALE DRAWING UNLESS OTHERWISE SPECIFIED DIMENSIONS ARE IN INCHES TOLERANCES ARE:	a TITLE
DOVER CORPORATION IS STRICTLY FORBIDDEN.	DECIMALS .XX ± -	
THIRD ANGLE PROJECTION	.XXX ± -	
	ANGLES + -	

CIFIED Blackmer

BLACKMER® PUMPS 1809 CENTURY AVE SW GRAND RAPIDS, MI USA 49503 TELEPHONE: 616-241-1611 WWW.BLACKMER.COM

PUMP ASSEMBLY, DIMENSIONAL G1-24/32, FLANGED

ANGLES	± -	SIZE DRAWING NO.			REV.
DRAWN BY C. LEOPOLD	DATE 06/29/15	C	LM0023		С
APPROVED BY N. ORTEGA	DATE 06/29/15	SCALI	1:4	SHEET 1 OF 1	