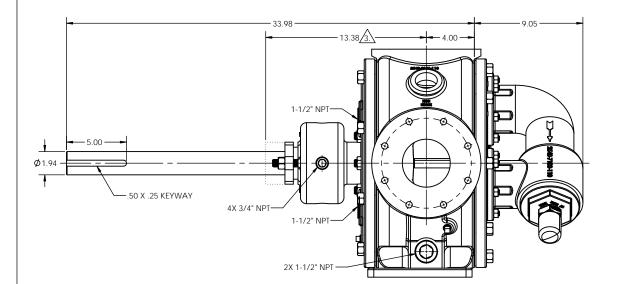
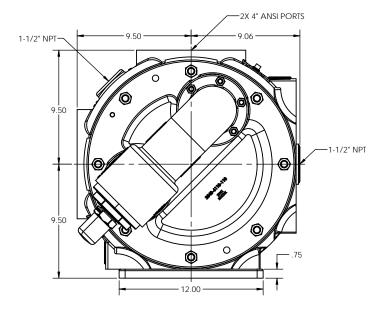
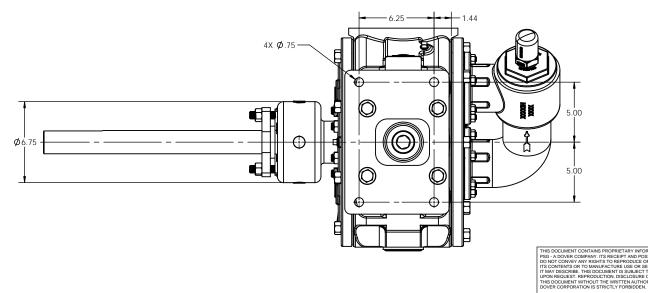
CAD generated and maintained drawing. All printed and electronic copies outside of PSG - Dover's engineering database are "Uncontrolled" and shall be used for reference only. NOTES: UNLESS OTHERWISE SPECIFIED RELEASED INTO PRODUCTION SEE ECN #GRT000022 1. DIMENSIONS AND TOLERANCES PER ASME Y14.5M-1994. 2. \* INDICATES DIMENSIONS AND/OR FEATURES MODIFIED ON CURRENT REV LEVEL. 3. MINIMUM DIMENSION FOR REPACKING. THIS DRAWING DOES NOT SHOW DETAILS OF ALL OPTIONS AND ACCESSORIES







RMATION OF SSESSION OR DISCLOSE ELL ANYTHING TO RETURN OR USE OF DRIZATION OF	DO NOT SCALE DRAWING UNLESS OTHERWISE SPECIFIED DIMENSIONS ARE IN INCHES TOLERANCES ARE:	
	DECIMALS .XX ± -	l ''
N	XXX + -	

BLACKMER® PUMPS 1809 CENTURY AVE SW GRAND RAPIDS, MI USA 49503 TELEPHONE: 616-241-1611

PUMP ASSEMBLY, DIMENSIONAL V2-254, NON-JK HEAD, NON-JK PRV

DESCRIPTION

THIRD ANGLE PROJECTION ANGLES E 2017-12-19 2018-01-22

A REV LM0050 1 OF 1